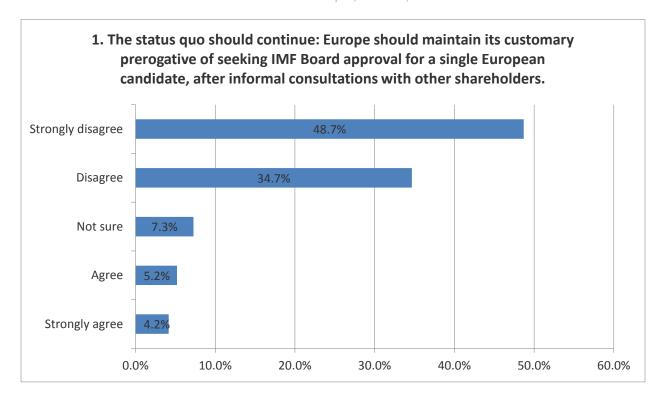
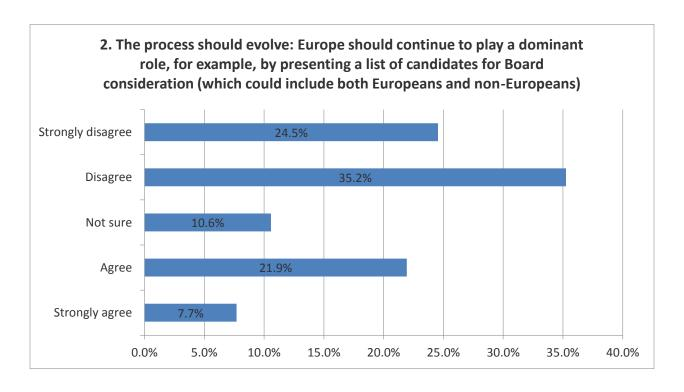
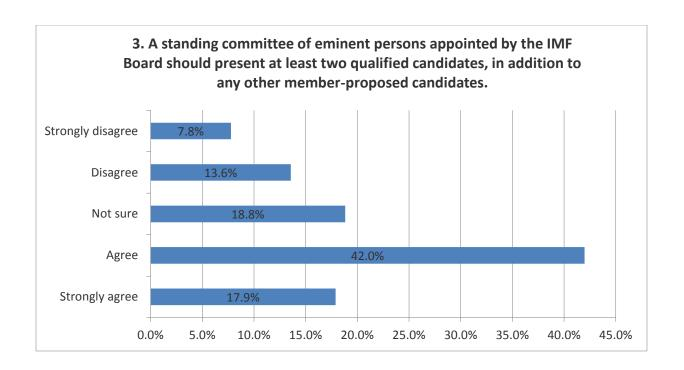
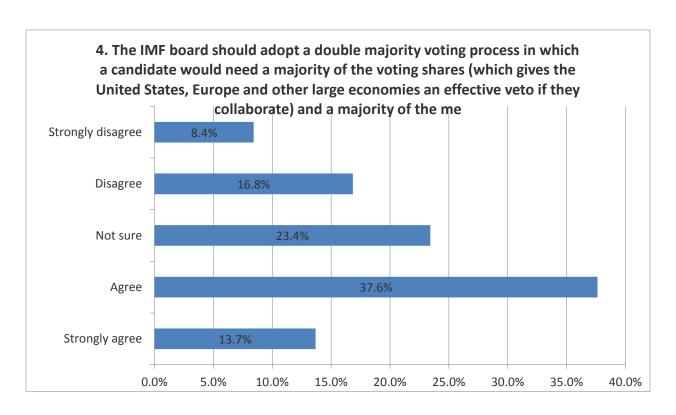
CGD IMF Successor Candidates Survey: Final Results

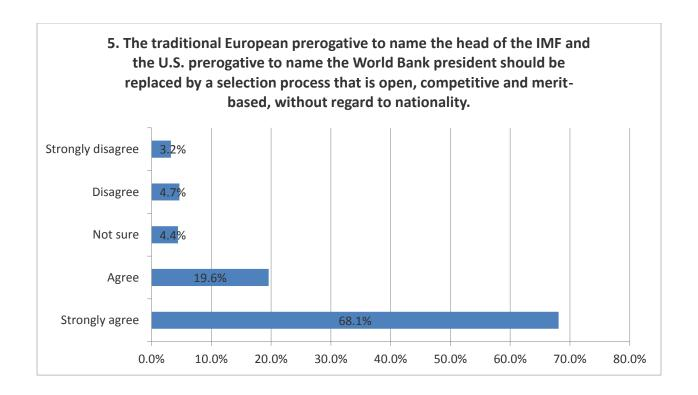
Results as of 12:00pm, June 28, 2011

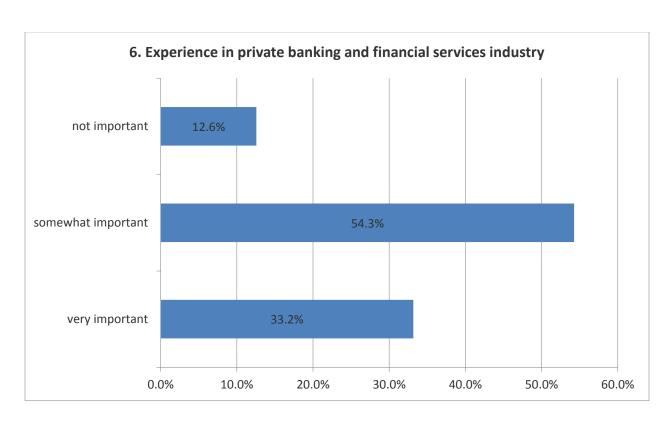


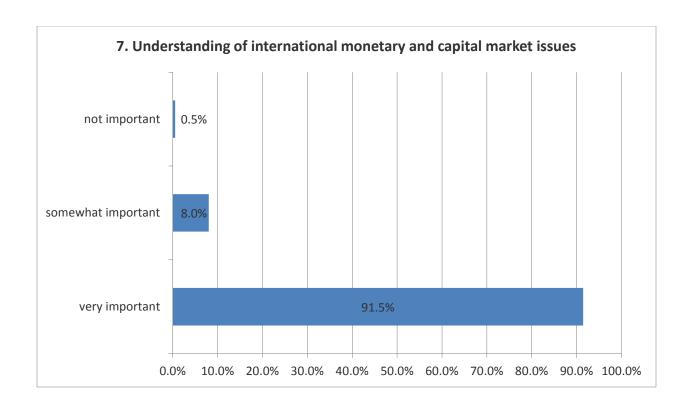


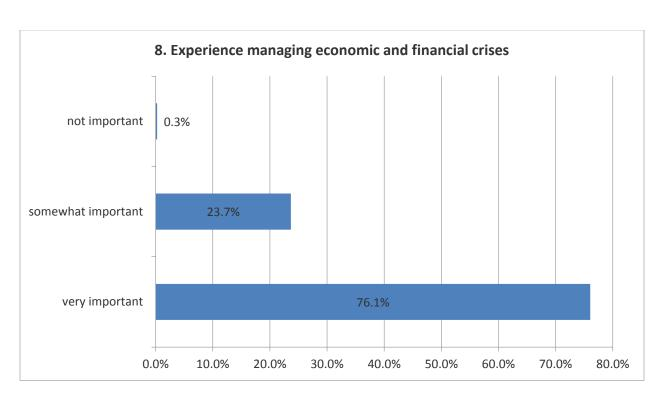




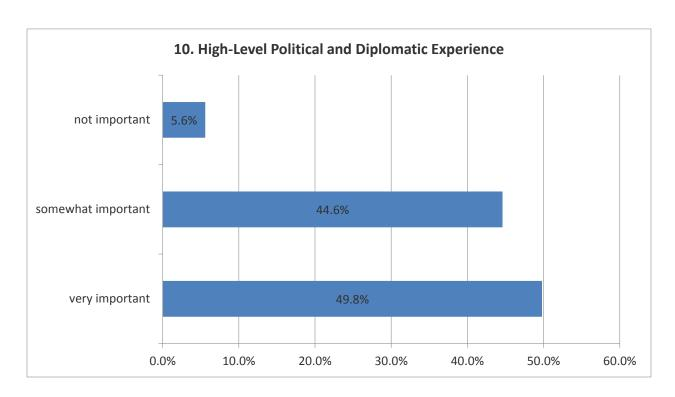


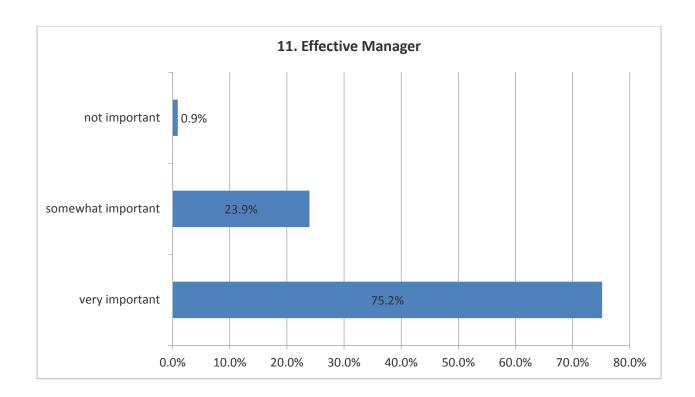












IMF Leadership Survey: Process, Qualifications, Candidates

Following are some of the individuals mentioned in press reports as possible candidates to become Managing Director of IMF. Please indicate your perception of their qualifications and experience using the following scores: 1: Fair; 2: Good; 3: Excellent; 0: Lacks this qualification or experience. If you do not have an opinion, do not know, or do not otherwise wish to comment on any candidate, leave the fields blank. (Note: CGD staff did not consult with any of the individuals listed and arbitrarily limited the number of names to make the survey manageable; inclusion on this list does not imply endorsement by CGD.)

Private Sector Banking and Finance Experience

Answer Options	0	%	1	%	2	%	3	%	Response Count
Axel Weber	22	24%	18	20%	25	28%	25	28%	90
Peer Steinbrueck	23	34%	20	29%	18	26%	7	10%	68
Stanley Fischer	15	7%	37	18%	58	28%	97	47%	207
Montek Singh Ahluwalia	38	29%	38	29%	30	23%	23	18%	129
Gordon Brown	75	31%	73	31%	59	25%	32	13%	239
Agustin Carstens	26	16%	48	30%	49	30%	39	24%	162
Kemal Dervis	35	19%	59	31%	60	32%	35	19%	189
Mario Draghi	12	11%	18	16%	37	34%	43	39%	110
Mohamed El-Erian	8	6%	12	9%	13	9%	104	76%	137
Arminio Fraga	7	6%	13	11%	29	25%	65	57%	114
Christine Lagarde	22	9%	47	20%	70	30%	96	41%	235
Trevor Manuel	31	20%	47	30%	49	31%	30	19%	157
II Sakong	16	29%	17	30%	16	29%	7	13%	56

Tharman Shanmugaratnam	18	26%	19	28%	18	26%	13	19%	68	
Zhou Xiaochuan	23	27%	25	29%	21	24%	17	20%	86	
Lilou Aldocitadii	20	2770	20	2070		2170	.,	2070		
Independent of international managery and conital market issues										
Understanding of international monetary and capital market issues Anguar Options Options Response										
Answer Options	0	%	1	%	2	%	3	%	Count	
Axel Weber	2	13%	4	27%	3	20%	6	40%	15	
Peer Steinbrueck	3	30%	2	20%	3	30%	2	20%	10	
Stanley Fischer	3	9%	0	0%	1	3%	30	88%	34	
Montek Singh Ahluwalia	0	0%	1	5%	8	40%	11	55%	20	
Gordon Brown	4	10%	6	15%	13	33%	17	43%	40	
Agustin Carstens	1	3%	3	8%	11	28%	25	63%	40	
Kemal Dervis	2	8%	0	0%	10	42%	12	50%	24	
Mario Draghi	2	13%	1	6%	3	19%	10	63%	16	
Mohamed El-Erian	1	5%	1	5%	5	24%	14	67%	21	
Arminio Fraga	1	6%	2	12%	6	35%	8	47%	17	
Christine Lagarde	4	8%	7	14%	19	39%	19	39%	49	
Trevor Manuel	3	13%	5	21%	11	46%	5	21%	24	
II Sakong	1	20%	1	20%	2	40%	1	20%	5	
Tharman		2070								
Shanmugaratnam	1	9%	2	18%	2	18%	6	55%	11	
Zhou Xiaochuan	1	14%	4	57%	1	14%	1	14%	7	
Experience managing economic and financial crises										
Answer Options	0	%	1	%	2	%	3	%	Response Count	
Axel Weber	13	13%	28	29%	34	35%	22	23%	97	
Peer Steinbrueck	15	22%	17	25%	22	32%	15	22%	69	
Stanley Fischer	14	6%	21	10%	49	23%	133	61%	217	
Montek Singh Ahluwalia	14	10%	28	20%	50	35%	51	36%	143	
Gordon Brown	17	6%	40	15%	79	29%	136	50%	272	
	12	7%	36	21%	55	33%	66	39%	169	
Agustin Carstens	8	7 % 4%	12	6%	48	23%	143	68%	211	
Kemal Dervis	9	8%	29	26%	34	30%	40	36%	112	
Mario Draghi		16%						24%		
Mohamed El-Erian	21 7	6%	36 25	28% 21%	42 31	32% 26%	31 56	24% 47%	130 119	
Arminio Fraga										
Christine Lagarde	15 14	6% 8%	35	13%	96 48	36%	119 70	45% 46%	265 160	
Trevor Manuel		8% 22%	29 10	17%	48	28%	78 •	46%	169	
Il Sakong	13	22%	18	31%	20	34%	8	14%	59	
Tharman Shanmugaratnam	13	18%	20	27%	28	38%	12	16%	73	
Zhou Xiaochuan	13	15%	25	28%	26	30%	24	27%	88	
High-Level International O										
_		-				_		_	Response	
Answer Options	0	%	1	%	2	%	3	%	Count	
Axel Weber	18	19%	24	25%	32	33%	22	23%	96	
Peer Steinbrueck	19	28%	23	34%	14	21%	11	16%	67	

Stanley Fischer Montek Singh Ahluwalia Gordon Brown Agustin Carstens Kemal Dervis Mario Draghi Mohamed El-Erian Arminio Fraga Christine Lagarde Trevor Manuel II Sakong Tharman Shanmugaratnam Zhou Xiaochuan	10 10 41 14 6 8 22 23 46 19 11 12	5% 7% 16% 8% 3% 7% 17% 20% 18% 12% 18% 17%	17 21 62 25 10 20 25 47 55 39 21 23	8% 14% 24% 15% 5% 19% 42% 22% 24% 35% 33%	40 41 75 54 28 39 49 29 85 62 22 23	18% 28% 30% 32% 13% 36% 38% 26% 34% 38% 37% 33%	155 76 76 77 172 41 34 14 65 45 6	70% 51% 30% 45% 80% 38% 26% 12% 26% 27% 10% 16%	222 148 254 170 216 108 130 113 251 165 60 69
High-Level Political and Dip	lomatic Ex	perience							
Answer Options	0	%	1	%	2	%	3	%	Response Count
Axel Weber Peer Steinbrueck Stanley Fischer Montek Singh Ahluwalia Gordon Brown Agustin Carstens Kemal Dervis Mario Draghi Mohamed El-Erian Arminio Fraga Christine Lagarde Trevor Manuel II Sakong Tharman Shanmugaratnam Zhou Xiaochuan	16 6 11 9 7 11 6 8 26 8 11 8 6 5	16% 9% 5% 6% 3% 6% 3% 7% 21% 7% 4% 5% 10% 7%	25 12 37 18 16 44 15 17 52 35 17 21 19 21	26% 18% 17% 13% 6% 26% 7% 15% 41% 30% 6% 12% 32% 29% 19%	33 24 80 48 43 69 43 42 27 46 56 39 23 31 34	34% 36% 37% 33% 16% 41% 20% 38% 21% 40% 21% 39% 43% 38%	23 24 87 69 209 46 149 44 21 27 186 107 11	24% 36% 40% 48% 76% 27% 70% 40% 17% 23% 69% 61% 19% 21% 30%	97 66 215 144 275 170 213 111 126 116 270 175 59 72
Effective Manager									
Answer Options	0	%	1	%	2	%	3	%	Response Count
Axel Weber Peer Steinbrueck Stanley Fischer Montek Singh Ahluwalia Gordon Brown Agustin Carstens Kemal Dervis Mario Draghi Mohamed El-Erian Arminio Fraga Christine Lagarde Trevor Manuel	10 9 10 3 38 11 9 9 3 6 16 8	13% 15% 5% 2% 16% 8% 5% 10% 3% 6% 7% 5%	16 15 28 21 75 37 25 16 14 17 30 22	21% 25% 14% 17% 31% 26% 13% 18% 18% 14%	32 25 71 45 83 63 78 31 35 38 87 51	42% 42% 36% 37% 34% 44% 41% 35% 31% 40% 40% 33%	18 10 89 53 46 32 79 33 60 33 85 73	24% 17% 45% 43% 19% 22% 41% 37% 54% 35% 39% 47%	76 59 198 122 242 143 191 89 112 94 218 154

Il Sakong	10	19%	21	40%	14	26%	8	15%	53
Tharman Shanmugaratnam	9	15%	14	23%	27	45%	10	17%	60
Zhou Xiaochuan	8	10%	14	18%	36	47%	19	25%	77

